



Her design is to provide sailors perfectly & relaxing vacation, with light and shade on deck. Unsurprisingly, a large fixed hardtop is the most characteristic design feature of S/Y Alizee. Her interior space defines a new dimension in private sailing.

KEY FEATURES

INTERIOR SPACE DEFINES A NEW DIMENSION IN PRIVATE SAILING / GREAT PERFORMANCE / LIGHT & SHADE AREAS / CAPTAIN ONBOARD SINCE HER LAUNCH








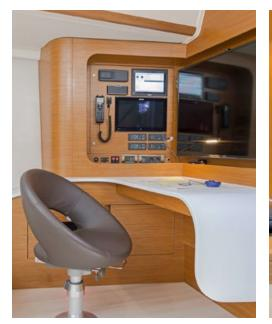
















































SPECIFICATIONS







 L.O.A:
 21,10m
 67,00ft

 Beam:
 5,90m
 18,00ft

 Draft:
 3,10m
 9,50ft

 Main Engine:
 225hp Volvo D4

Generators: **12**Kw

Cruising speed: **8,5**knots Fuel Consumption: **17**lt/hr



Accommodation: 6 guests in 1 master, 1 with a double bed & 1 with convertible to double bed. **Crew consisting of 2**: Captain & Cook/Hostess in separate compartments

General Amenities: Teak deck, Spray hood, Cockpit Hard top with sliding canvas, Bow thruster, Stern thruster, Under-water lights, Hydraulic gangway, Bathing platform, Easy tender system, Ice maker, Wine cooler, Freezer, Micro-wave, Washer / dryer, Dish washer, Electric toilets, TV set in Salon, TV set in master cabin.

Tender & Toys: Williams Jet tender 325 sport 100hp, Tubes, Skis, Wakeboard, SUP, Kayak.